

The new degree of comfort.™

Hydronic Air Handler Powered by Tankless Technology

RWMV Series ECM Motor

 Nominal Heating Capacities: 40-100 kBTU [11.7-29.3 kW]









Tankless Water Heater Models:

RTG-64DVL indoor direct vent and RTG-64XL outdoor

- Natural and LP models 11,000 150,000 BTU max.
- 6.4 gal./min at 35° F rise max., 5.6 gal./min. at 45° F rise

RTG-84DVL indoor direct vent and RTG-84XL outdoor

- Natural and LP models 11,000 180,000 BTU max.
- 8.4 gal./min at 35° F rise max., 6.7 gal./min. at 45° F rise

RTGH-84DVL indoor direct vent and RTGH-84XL outdoor

- Natural and LP models 11,000 157,000 BTU max.
- 8.4 gal./min at 35° F rise max., 6.6 gal./min. at 45° F rise

RTGH-90DVL indoor direct vent and RTGH-90XL outdoor

- Natural and LP models 11,000 180,000 BTU max.
- 9.0 gal./min at 35° F rise max., 7.5 gal./min. at 45° F rise

RTG-95DVL indoor direct vent and RTG-95XL outdoor

- Natural and LP models 11,000 199,900 BTU max.
- 9.5 gal./min at 35° F rise max., 7.4 gal./min. at 45° F rise

RTGH-95DVL indoor direct vent and RTGH-95XL outdoor

- Natural and LP models 11,000 199,900 BTU max.
- 9.5 gal./min at 35° F rise max., 8.4 gal./min. at 45° F rise






TABLE OF CONTENTS

System Components	3
Model Features & Model Number Identification	4
General Data	5
Dimensional Data	6
Airflow Performance Data	7
Water Heater Performance Data	8
Tankless Water Heater-Mid Efficiency Tankless Series	9-10
Tankless Water Heater-Condensing Tankless Series	11-12
Accessories	13
Typical Piping	14
Limited Warranty	15

Home Heating & Water Heating Powered by Tankless Technology



System Components

1 Tankless Water Heater

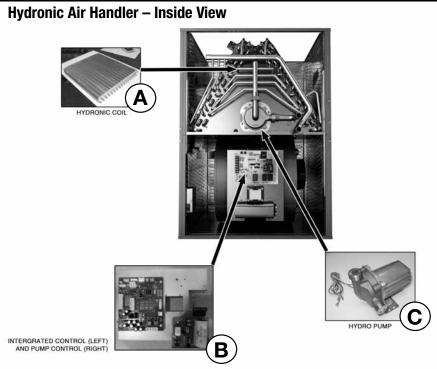
The Rheem tankless water heater serves two purposes in the hydronic system: it provides continuous hot water for use throughout the home. When a call for heat is made, the tankless water heater also acts as the heat-source for air handler, providing both hot water and heating for the home simultaneously.

(2) Hydronic Air Handler

The hydronic air handler features a hydronic heating coil in place of either electric heating elements or gas-fired heat exchangers. When in heating mode, the hydro pump circulates hot water between the tankless water heater and the hydronic coil.

(3) Cooling Coil

In cooling mode, the cooling coil operates the same as any other Rheem heating and cooling system.





Model Features

Features of the Hydronic Air Handler

- Low profile 34-inch design is lighter, easier to handle and leaves room for optional accessories
- Left or right side electric connections
- Integrated control board features diagnostics, manages all operational functions
- An insulated blower compartment makes it one of the quietest hydronic air handlers on the market today
- Pre-paint galvanized steel cabinet, designed for added strength and stability
- Molded permanent filter(s)
- Transformer and control fuse protection
- · Solid bottom is standard

Features of the Tankless Water Heater

- Industry best! Minimum flow rate of .26 GPM, minimum activation flow rate of .40 GPM
- ENERGY STAR® rated models available
- Next generation burner technology
- UMC-117 remote control and 10 ft. of thermostat wire is included
- EZ-Link™ cable available for high demand applications to connect two tankless units to operate as one
- High-altitude capability up to 8,400 ft. elevation above sea level (no chip required)

- A variety of cooling coils and plenums designed to use with the Hydronic Air Handler are available as optional accessories for air conditioning models
- Stainless steel water pump
- Field convertible for vertical downflow, horizontal left hand, or right hand air supply.
- Energy efficient ECM motor which slowly ramps up speed for quiet and finely tuned operation to maintain constant CFM
- · Factory installed indoor coil
- Pump control knob allows adjustment of the differential between the inlet water temperature and outlet air temperature
- Intelligent electronic controls designed to increase energy efficiency and safety
- Self Diagnostic System
- Rheem Exclusive! Built-In Condensate Neutralizer for safe disposal of condensate.
- Rheem Exclusive! Overheat Film Wrap safetly shuts down the heater at unsafe temperatures.
- All models are compatible with 1/2" gas line.
- Condensing models vent with PVC for easier installations.

Hydronic Air Handler Model Identification

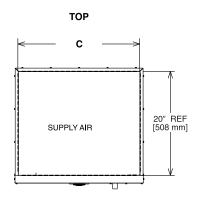
-											
<u>R</u>	W	<u>M</u>	<u>v</u>	<u>04</u>	<u>A</u>	<u>24</u>	<u>14</u>	<u>N</u>	<u>A</u>	<u>A</u>	* -
Brand	Product Category	Stages of Airflow	Motor Type	Nominal Capacity BTU/HR [kW]	Major Series	Max Cooling Airflow Tonnage	Width	Controls	Voltage	Minor Series**	Option Code
R = Rheem	W = Hydronic	M = Modulating	P = PSC T = Constant Torque V = ECM	, ,	A = First	24 = Up to 2 Ton 36 = Up to 3 Ton 48 = 2.5 to 4 Ton 60 = 3 to 5 Ton		C-Communicating N-Non-comm	A - 1ph, 115/60	A = 1st Design	*TBD

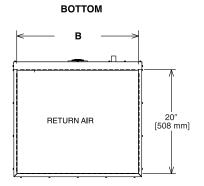
$\underline{\text{IMPORTANT}}\text{: BEFORE PURCHASING THIS APPLIANCE, READ IMPORTANT ENERGY COST AND EFFICIENCY INFORMATION AVAILABLE FROM YOUR RETAILER.}$

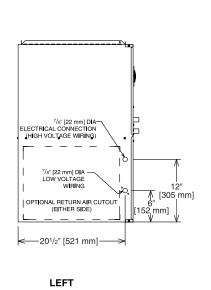
General Data Eco Tech™ (ECM) Models U.S. and Canadian Models

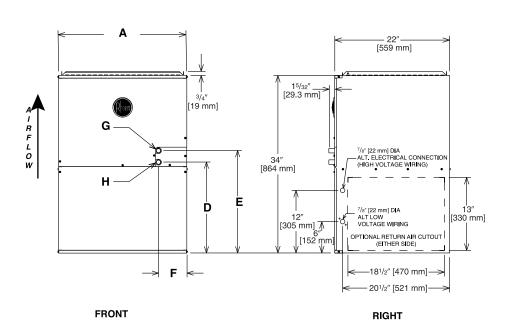
MODEL NUMBERS	RWMV04A2414NAA	RWMV06A3617NAA	RWMV08A4821NAA	RWMV10A6024NAA				
Nominal Heating Capacity BTU/hur [kW]	40000 [11.7]	60000 [17.6]	80000 [23.4]	100000 [29.3]				
Air Side Teperature Rise* °F [°C]	32-53 [17.6-29.2]	24-43 [13.2-23.7]	25-49 [13.8-27.0]	25-46 [13.8-25.3]				
Rate Heating CFM [L/s]	800 [378]	1200 [566]	1625 [767]	1800 [850]				
Cooling Range [L/s]	500-900	500-1200	500-1600	700-1800				
Power Supply (V - Hz - PH)		115-	60-1					
Minimum Circuit Ampacity - Amps	7.5	9.625	12	12				
Max Rating of Over Current Protective Device - Amps	11.25	17.325	21.6	21.6				
Maximum Fuse of Circuit Breaker Size - Amps	15	20	25	25				
Motor HP [W]	1/3 [248]	1/2 [373]	3/4 [559]	3/4 [559]				
Blower (D x W) in [mm]	10 x 6 [254 x152]	10 x 8 [254 x 203]	10 x 10 [254 x 254]	11 x 11 [279 x 279]				
Blower Motor Type	ECM type							
Pump Type		Wet I	Rotor					
Pump Power Supply (V - Hz - PH)		115-	60-1					
Pump Motor RLA/LRA - Amps		1.	.8					
Pump HP [W]		1/8	[.86]					
Pump Maximum Workin Pressure psi [kPa]		125	[861]					
Max Working Temp °F [°C]		160	[71]					
Water connection Type		Coppe	r Studs					
Inlet Water Connection Diameter in [mm]	3/4 [19]							
Out Water Connection Diameter in [mm]		3/4	[19]					
Shipping Weight LBS [kg]	91 [41]	100 [45]	122 [55]	129 [58]				

Hydronic Air Handler Dimensions and Specifications









ST-A1242-03-X0

Dimensions and Clearance to Combustible Material (inches) [mm]

MODEL	A	В	C	D	E	F
RWMVW104A2414	14 [356]	13 [330]	13 [330]	16-13/16 [427]	19 [483]	3-3/8 [86]
RWMVW106A3617	17-1/2 [445]	16-1/2 [419]	16-1/2 [419]	16-13/16 [427]	19 [483]	4/5/8 [117]
RWMVW108A4821	21 [533]	20 [508]	20 [508]	16-13/16 [427]	19 [483]	4-7/16 [113]
RWMVW110A6024	24-1/2 [622]	23-1/2 [597]	23-1/2 [597]	17-7/16 [443]	19-5/8 [498]	5-7/16 [138]

 $^{^{\}star}\text{A}$ service clearance of at least 24 inches [634mm] is recommended in front of all air handlers.

Hydronic Air Handler Airflow Performance—Eco Tech™ (ECM) Models

				HYDRONI	RONIC AIR HANDLER AIR FLOW PERFORMANCE -ECM MODELS	AIR FLOW PERF	ORMANCE -ECM	MODELS				
I o to M	Blower Size in	Motor HP	Diomor Cnood			CFM [L/s] Air	Delivery Externa	CFM [L/s] Air Delivery External Static Pressure Inches Water Column [kPa	Inches Water Co	olumn [kPa]		
Mode	[mm]		Diower Speeu	0.1 [.02]	0.2 [.05]	0.3 [.07]	0.4[.10]	0.5 [.12]	0.6 [.15]	0.7 [.17]	0.8 [.17]	0.9 [.22]
			Low	253 [119]	240 [113]	223 [105]	199 [94]	182 [86]	173 [82]	161 [76]	N/A	N/A
RWMV	10 X 6	1/0 [100]	Med-Low	518 [244]	520 [245]	511 [241]	509 [240]	500 [236]	498 [235]	496 [234]	480 [227]	473 [223]
04A2414NAA	[254 X 152]	[001] c/1	Med-High	652 [308]	653 [308]	658 [311]	658 [311]	651 [307]	648 [306]	644 [304]	634 [299]	624 [294]
			High	905 [427]	916 [432]	911 [430]	922 [435]	913 [431]	916 [432]	911 [430]	904 [427]	892 [421]
			Low	400 [189]	411 [194]	432 [204]	422 [199]	411 [194]	412 [194]	381 [180]	380 [179]	375 [177]
RWMV	10 X 8	1/0 10041	Med-Low	745 [352]	770 [363]	776 [366]	770 [363]	785 [370]	784 [370]	780 [368]	775 [366]	770 [363]
06A3617NAA	[254 X 203]	1/2 [304]	Med-High	990 [467]	1013 [478]	1045 [493]	1040 [491]	1058 [499]	1052 [496]	1053 [497]	1050 [496]	1045 [493]
			High	1252 [591]	1264 [597]	1279 [604]	1278 [603]	1286 [607]	1285 [606]	1285 [606]	1275 [602]	1270 [599]
			Low	576 [272]	559 [264]	538 [254]	518 [244]	498 [235]	473 [223]	455 [215]	435 [205]	415 [196]
RWMV	10X10	2/4 [465]	Med-Low	898 [424]	912 [430]	929 [438]	932 [440]	902 [426]	901 [425]	880 [415]	863 [407]	846 [399]
08A4821NAA	[254X254]	0/4 [405]	Med-High	1318 [622]	1345 [635]	1373 [648]	1376 [649]	1375 [649]	1377 [650]	1368 [646]	1357 [640]	1297 [612]
			High	1615 [762]	1614 [762]	1618 [764]	1603 [757]	1603 [757]	1592 [751]	1588 [749]	1574 [743]	1525 [720]
			Low	811 [383]	[92] 962	764 [361]	707 [334]	677 [320]	[608] 929	633 [599]	620 [293]	610 [288]
RWMV	11 X 11	2/4 [520]	Med-Low	999 [471]	996 [470]	996 [470]	991 [468]	982 [463]	963 [454]	935 [441]	905 [427]	872 [412]
10A4821NAA	[279 X 279]	0/4 [020]	Med-High	1534 [724]	1524 [719]	1539 [726]	1556 [734]	1550 [732]	1547 [730]	1543 [728]	1533 [723]	1532 [723]
			High	1795 [847]	1798 [849]	1800 [850]	1801 [850]	1804 [851]	1792 [846]	1784 [842]	1772 [836]	1753 [827]
 -												

Blower performance measured without filter in place.



Hydronic Air Handler with Tankless Water Heater Performance

AIR HANDLER	WATE	R TEMPERA	TURE	WATER Flow rate	BLOWER	EXTERNAL STATIC PRESSURE	AIR FLOW	AIF	R TEMPERAT	URE	HEAT Capacity
MODEL	INLET	OUTLET	DELTA	(CDM)	SPEED	(IN W.C.)	(CFM) [L/s]	INLET	OUTLET	DELTA	(BTU/HR)
		(°F) [°C]		(GPM)		(IN. W.C.)	(CFIVI) [L/S]		(°F) [°C]		[kW]
	120 [49]	109 [43]	11 [6]	5.0					102 [39]	31 [29]	26914 [8]
	130 [54]	116 [47]	14 [7]	4.6					108 [42.1]	36 [26]	31488 [9]
RWMV04A	140 [60]	122 [50]	18 [10]	4.0	High	0.54	800 [378]	68 [20]	113 [44.7]	41 [23]	35628 [10]
	150 [66]	129 [54]	21 [12]	3.8					119 [48.3]	47 [20]	40593 [12]
	160 [71]	132 [56]	28 [15]	3.3					120 [48.9]	53 [19]	45454 [13]
	120 [49]	96 [36]	24 [13]	4.0					104 [40.2]	36 [28]	47040 [14]
	130 [54]	101 [38]	29 [16]	3.8					110 [43.3]	42 [25]	54300 [16]
RWMV06A	140 [60]	105 [41]	35 [21]	3.3	High	0.59	1200 [566]	68 [20]	112 [44.7]	44 [23]	57598 [17]
	150 [66]	115 [46]	35 [20]	3.4					114 [45.4]	46 [23]	59348 [17]
	160 [71]	121 [49]	39 [22]	3.3					118 [47.6]	50 [20]	64398 [19]
	120 [49]	100 [38]	10 [11]	4.8		0.5	1625 [767]		95 [35.1]	27 [33]	47766 [14]
	130 [54]	103 [39]	27 [15]	4.2					100 [37.6]	32 [30]	55703 [16]
RWMV08A	140 [60]	105 [41]	35 [21]	3.6	High			68 [20]	104 [39.7]	36 [28]	62341 [18]
	150 [66]	108 [42]	42 [24]	3.5					110 [43.5]	42 [25]	74147 [22]
	160 [71]	106 [41]	54 [30]	3.0					114 [45.6]	46 [22]	80997 [24]
	120 [49]	93 [34]	27 [15]	4.6					100 [37.8]	32 [30]	62308 [18]
	130 [54]	98 [37]	32 [17]	4.2					103 [39.3]	35 [29]	67635 [20]
RWMV10A	140 [60]	101 [38]	39 [22]	3.6	High	0.5	1800 [850]	68 [20]	104 [40]	36 [28]	69936 [20]
	150 [66]	103 [40]	47 [26]	3.6					111 [44]	43 [24]	84130 [25]
	160 [71]	101 [38]	59 [33]	3.3					118 [47.9]	50 [20]	97514 [29]

CFM = Cubic Feet Per Minute

Capacities are based on a piping arrangement with a total equivalent length of 100 ft [30m].

Entering water temperatures must not exceed 160°F [71°C]

ESP = External Static Pressure
*Recommended Operating Point

Inlet Air at 68°F [20°C]

Rheem *Prestige®* RTGH is a series of High-Efficiency Condensing Tankless Gas Water Heaters designed for continuous hot water

Efficiency

• .93 UEF (.95 - .96 EF) with stainless steel condensing heat exchanger

Performance

- EcoNet® Enabled all Tankless products from 2010 to present can connect to EcoNet mobile app via Tankless EcoNet Accessory Kit (REWRA630TWH)
- Exclusive! Water Savings Setting –
 upon activation, this setting can save up
 to 1,100 gallons water/year¹ by reducing
 flow at the tap until set temperature is
 achieved (optional)
- Industry Best! Low Flow Activation Minimum flow rate of .26 GPM and minimum activation flow rate of .40 GPM ensures hot water even in low demand situations
- Recirculation Pump Kit-Ready Providing faster hot water at the tap and savings of up to 12,000 gallons water/year²

Easy Installation and Service

- Vent with 2", 3" or 4" PVC
- Built-in condensate neutralizer
- 1/2" Gas line compatibility³
- Exclusive! Maintenance Notice Setting – Alerts homeowner, after 500 hours of use, to call for service check (optional)
- Self-diagnostic system for easy installation and service
- High-altitude capability up to 8,400 ft. elevation above sea level⁴

Technology

- For higher demand applications, easily link multiple tankless units to operate as one system:
 - 2 Units: EZ Link cable
 - Up to 6 units: MIC-6 Control Board
 - Up to 20 units: MIC-185 plus MICS-180 manifold control assembly

Low Emissions

 Environmentally Friendly ultra low NOx burner meets SCAQMD rule 1146.2 requirements

Safety

- Exclusive! Guardian OFW™ overheat film wrap prevents dangerous temperatures and provides industry best side-to-side clearance of 1/2 inch
- Exclusive! Hot Start Programming Minimizes cold water bursts by staying in ready-fire state for back-to-back hot water needs

Plus...

- Digital remote control and 10 ft. of thermostat wire included – shows temperature setting and service codes
- Supplied with a 120-volt power cord (indoor models only)
- Industry Best! Freeze protection to -30°F

Warranty

12-Year heat exchanger – residential,
 5-year heat exchanger – commercial,
 5-year parts and 1-year labor

See Warranty Certificate for complete information

Savings based on DOE test procedures.

Pump kit designed for single unit applications only.

Follow National Fuel Gas Code or local applicable codes.

Contact customer service for exact altitude rating for each model.



RTGH-DVL

RTGH-XL

Indoor Direct Vent Outdoor 11,000-199,900 BTU/h Natural and LP Gas

Maximum Water Temperature is 140° F (for applications requiring up to 185° F, see Rheem Commercial Tankless options)















LEED Points = :



RTGH-DVELN

Indoor Direct Vent with EcoNet® 11,000-199,900 BTU/h Only (Outdoor model also available)

Rheem Tankless Water Heater with EcoNet® WiFi Included

Shares all efficiency, performance, technology, warranty and safety values as standard models, with added WiFi capability.

Smart Home Features

- Water leak detection alert and system shut off (indoor models only) – may qualify for insurance discounts
- Mobile alerts for notifications/maintenance reminders
- Mobile gas and water usage reports
- Integration with NEST & WINK smart home systems

Product Includes

- Factory-installed translator
- Leak detection cable (for indoor models)
- Wi-Fi Module, connection cable and power cord

App available free in App Store and Google Play for Android







Rheem Prestige® Specifications

	DESCRIP	TION			FEATU	JRES			ROI	JGHIN	G IN DIM	ENSION	NS (SHC	OWN IN INC	HES)	ENERGY INFO.		
MODEL	GAS INPUT		NUMBER OF	TEMP.	MIN. FLOW/	GPM @ 67° RISE	GPM @45° RISE	MAX.	CONNE	CTION				VENT	SHIP	ENERGY	UNIFORM ENERGY FACTOR	
NUMBER	BTU/H	TYPE	BATHROOMS*	RANGE	GPM	MAX.	MAX.	GPM	WATER	GAS	HEIGHT	WIDTH	DEPTH	DIAM.	(LBS.)	FACTOR	(UEF)	
Rheem Pres	tige® R	TGH-9	5															
RTGH-95DVLN-1	11,000- 199,900	Indoor Direct Vent	4	85° to 140° F	0.26/0.40	5.7	8.5	9.5	3/4	3/4	27-1/2	18-1/2	9-3/4	2", 3" or 4" PVC 2-Pipe	82	0.96	0.93	
RTGH-95DVELN-1 (EcoNet® Included)	11,000- 199,900	Indoor Direct Vent	4	85° to 140° F	0.26/0.40	5.7	8.5	9.5	3/4	3/4	27-1/2	18-1/2	9-3/4	2", 3" or 4" PVC 2-Pipe	82	0.96	0.93	
RTGH-95XLN-1	11,000- 199,900	Outdoor	4	85° to 140° F	0.26/0.40	5.6	8.5	9.5	3/4	3/4	27-1/2	18-1/2	9-3/4	N/A	82	0.95	0.93	
RTGH-95XELN-1 (EcoNet® Included)	11,000- 199,900	Outdoor	4	85° to 140° F	0.26/0.40	5.6	8.5	9.5	3/4	3/4	27-1/2	18-1/2	9-3/4	N/A	82	0.95	0.93	
Rheem Pres	tige® R	TGH-90)															
RTGH-90DVLN-1	11,000- 180,000	Indoor Direct Vent	3 - 4	85° to 140° F	0.26/0.40	5.2	7.7	9.0	3/4	3/4	27-1/2	18-1/2	9-3/4	2", 3" or 4" PVC 2-Pipe	82	0.96	0.93	
RTGH-90XLN-1	11,000- 180,000	Outdoor	3 - 4	85° to 140° F	0.26/0.40	5.2	7.7	9.0	3/4	3/4	27-1/2	18-1/2	9-3/4	N/A	82	0.95	0.93	
Rheem Pres	tige® R	TGH-84	4															
RTGH-84DVLN-1	11,000- 157,000	Indoor Direct Vent	3	85° to 140° F	0.26/0.40	4.6	6.7	8.4	3/4	3/4	27-1/2	18-1/2	9-3/4	2", 3" or 4" PVC 2-Pipe	82	0.96	0.93	
RTGH-84XLN-1	11,000- 157,000	Outdoor	3	85° to 140° F	0.26/0.40	4.5	6.7	8.4	3/4	3/4	27-1/2	18-1/2	9-3/4	N/A	82	0.95	0.93	

*Based on simultaneous showers using 2.5 GPM flow rate pre-mixed with cold water line. Flow rates vary depending on temperature of incoming cold water and water heater set temperature. Refer to flow rate curves for accurate sizing. Uniform Energy Factor and Energy Factor based on Department of Energy (D.O.; requirements. All models are available in Natural Gas and Propane (LP). For Propane replace the N with P when ordering.

SCAQMD 1146.2 compliant. Factory set maximum temperature is 120° F. See Use and Care Manual for setting.

Consult factory for information on sizing the application.

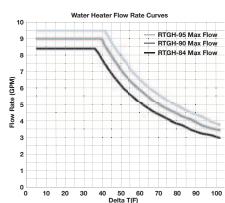
Add a "C" to the model number when ordering Canadian models. Outdoor models are only for seasonal use in Canada. Please contact Rheem Canada Ltd. for details.

Vent Termination Kits are required for Direct Vent models. Contact your distributor for details.

Proper gas pressure must be ensured to supply tankless gas water heaters – up to 199,900 BTU/h for RTGH-95 models, up to 180,000 BTU/h for RTGH-90 models, up to 157,000 BTU/h for RTGH-84 models. (Consult your gas supplier)

				Temp	erature	Rise (° F)		
Model Number	35°	45°	50°	60°	67°	70°	80°	90°	100°
RTGH-95 Water Flow (GPM)	9.5	8.5	7.7	6.4	5.7	5.5	4.8	4.3	3.8
RTGH-90 Water Flow (GPM)	9.0	7.7	6.9	5.8	5.2	4.9	4.3	3.8	3.5
RTGH-84 Water Flow (GPM)	8.4	6.7	6.0	5.0	4.6	4.3	3.8	3.3	3.0

Above estimates are for sizing purposes only.



Maximum Vent Length (intake/outlet) Each:

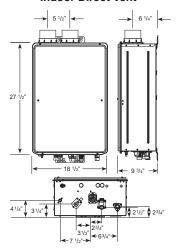
NUMBER OF 90° ELBOWS	MAXIMUM LENGTH OF 2" STRAIGHT PIPE	MAXIMUM LENGTH OF 3" STRAIGHT PIPE	MAXIMUM LENGTH OF 4" STRAIGHT PIPE
0 or 1	5.0 ft.	38.0 ft.	94.0 ft.
	(1.5 m)	(11.6 m)	(28.6 m)
2	3.5 ft.	36.5 ft.	88.0 ft.
	(1.0 m)	(11.1 m)	(26.8 m)
3	2.0 ft.	35.0 ft.	82.0 ft.
	(0.6 m)	(10.6 m)	(25.0 m)
4	Not	33.5 ft.	76.0 ft.
	Available	(10.2 m)	(23.2 m)
5	Not	32.0 ft.	70.0 ft.
	Available	(9.8 m)	(21.3 m)
6	Not	30.5 ft.	64.0 ft.
	Available	(9.3 m)	(19.5 m)

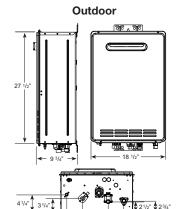
(ULC-S636 pipe must be used for Canada.)

Parts and Accessories

Venting & terminations – 2", 3" or 4" PVC, recess boxes, pipe covers, extra remote controls, EZ-Link™ cable, manifolds and cables, service valve kits, service parts, flush kits, recirculation pump kits and AllClear™ water treatment system. For more information on Tankless parts and accessories, see the Parts and Accessories Catalog or call 866-720-2076.

Indoor Direct Vent





Rheem RTG is a series of ultra low NOx, Mid-Efficiency Tankless Gas Water Heaters designed for continuous hot water

Efficiency

• .81 - .82 UEF (.82 EF) with all-copper heat exchanger

Performance

- EcoNet® Enabled all Tankless products from 2010 to present can connect to EcoNet mobile app via Tankless EcoNet Accessory Kit (REWRA630TWH)
- Exclusive! Water Savings Setting upon activation, this setting can save up to 1,100 gallons water/year¹ by reducing flow at the tap until set temperature is achieved (optional)
- Industry Best! Low Flow Activation -Minimum flow rate of .26 GPM and activation flow rate of .40 GPM ensures hot water in low demand situations

Easy Installation and Service

- 1/2" Gas line compatibility²
- Exclusive! Maintenance Notice **Setting** – Alerts homeowner, after 500 hours of use, to call for service check (optional)
- 3"/5" concentric vent system with Integrated condensate collector
- Connects to Metal Fab. Inc., 3"/5" concentric venting without an adapter
- High-altitude capability up to 8,400 ft. elevation above sea level3

Technology

• For higher demand applications, accessories available to link multiple units in a load-sharing system

Low Emissions

• Environmentally Friendly ultra low NOx burner meets SCAQMD rule 1146.2 requirements

Safety

- Exclusive! Guardian OFW[™] overheat film wrap - prevents dangerous temperatures and provides industry best side-to-side clearance of 1/2 inch
- Exclusive! Hot Start Programming Minimizes cold water bursts by staying in ready-fire state for back-to-back hot water needs

Plus...

- Digital remote control and 10 ft. of thermostat wire included – shows temperature setting and service codes
- Requires 120V power supply (indoor models only)
- Industry Best! Freeze protection to -30°F
- Maximum water temperature is 140°F. For higher temperature applications, upgrade kits are available

Warranty

 12-Year heat exchanger – residential. 5-year heat exchanger - commercial, 5-year parts and 1-year labor

See Warranty Certificate for complete information



Indoor DV Outdoor 11.000-199.900 BTU/h Natural and LP Gas















Rheem Tankless with EcoNet® WiFi Included

Same specifications as standard models, with added Wi-Fi capability.

COMING



RTG-DVEL Indoor DV with EcoNet® 11,000-199,900 BTU/h Only (Outdoor model also available)

Smart Home Features

- Water leak detection alert and system shut off (indoor models only) - may qualify for insurance discounts
- Mobile alerts for notifications/ maintenance reminders
- Mobile gas and water usage reports
- Integration with NEST & WINK smart home systems

Product Includes

- Factory-installed translator
- Leak detection cable (for indoor models)
- Wi-Fi Module, connection cable and power cord

App available free in App Store and Google Play for Android





Rheem Mid-Efficiency Tankless Water Heater with Built-In Recirculation

Same specifications as standard Mid-Efficiency models with added water savings and faster hot water.

RTG-RC95DVL Indoor DV Only 11.000-199.900 BTU/h Natural and LP Gas



Built-In Recirculation

- 199,900 BTU/h Indoor model Only (For other variants consider on-demand recirculation pump kit)
- Extended cabinet houses pre-plumbed recirculation pump for easy install and clean look
- Recirculation provides faster hot water at the tap saving homeowner time
- Max. Pipe Lengths:

3/4" copper pipe - 400 ft. total 1/2" copper pipe - 100 ft. total

Recirculation Pump

- 008-CT Taco Genie On Demand Pump
- Wired push button (included)
- Separate power cord (2 total for unit)

Accessories

- Service Valves To isolate unit for easy flushing and maintenance (included)
- Crossover Valve Uses cold water line for recirculation reducing install time (included)
- Remote Transmitter & Motion Sensor Activation Accessories for On-Demand Recirculation for pump (optional)



Specifications

	DESCRIP	TION			FEAT	URES			RO	UGHIN	IG IN DIN	IENSION	IS (SHO	WN IN INC	HES)	ENERGY INFO.	
MODEL	GAS INPUT		NUMBER OF	TEMP.	MIN. FLOW/ ACTIVATION	GPM @ 67° RISE	GPM @45° RISE	MAX.	CONNE	CTION				VENT	SHIP	ENERGY	UNIFORM ENERGY FACTOR
NUMBER	BTU/H	TYPE	BATHROOMS*	RANGE	GPM	MAX.	MAX.	GPM	WATER	GAS	HEIGHT	WIDTH	DEPTH	DIAM.	(LBS.)	FACTOR	(UEF)
Rheem RTG-	-95 Mid	-Efficie	ncy Series	5													
RTG-RC95DVLN-1 (Recirculation Pump Included)	11,000- 199,900	Indoor DV w/ Recirc Pump	3-4	85° to 140° F	0.26/0.40	5.0	7.4	9.5	3/4	3/4	36-3/4	13-7/8	9-7/8	3 by 5 CONCENTRIC	80	0.82	0.82
RTG-95DVLN-1	11,000- 199,900	Indoor Direct Vent	3-4	85° to 140° F	0.26/0.40	5.0	7.4	9.5	3/4	3/4	25-5/8	13-7/8	9-7/8	3 by 5 CONCENTRIC	54	0.82	0.82
RTG-95DVELN-1 (EcoNet® Included)	11,000- 199,900	Indoor Direct Vent	3-4	85° to 140° F	0.26/0.40	5.0	7.4	9.5	3/4	3/4	25-5/8	13-7/8	9-7/8	3 by 5 CONCENTRIC	54	0.82	0.82
RTG-95XLN-1	11,000- 199,900	Outdoor	3-4	85° to 140° F	0.26/0.40	4.9	7.4	9.5	3/4	3/4	23-5/8	13-7/8	8-7/8	N/A	54	0.82	0.81
RTG-95XELN-1 (EcoNet® Included)	11,000- 199,900	Outdoor	3-4	85° to 140° F	0.26/0.40	4.9	7.4	9.5	3/4	3/4	23-5/8	13-7/8	8-7/8	N/A	54	0.82	0.81
Rheem RTG-	-84 Mid	-Efficie	ncy Series	3													
RTG-84DVLN-1	11,000- 180,000	Indoor Direct Vent	3	85° to 140° F	0.26/0.40	4.5	6.7	8.4	3/4	3/4	25-5/8	13-7/8	9-7/8	3 by 5 CONCENTRIC	54	0.82	0.82
RTG-84XLN-1	11,000- 180,000	Outdoor	3	85° to 140° F	0.26/0.40	4.5	6.7	8.4	3/4	3/4	23-5/8	13-7/8	8-7/8	N/A	54	0.82	0.81
Rheem RTG-	-64 Mid	-Efficie	ncy Series	5													
RTG-64DVLN-1	11,000- 150,000	Indoor Direct Vent	2-3	85° to 140° F	0.26/0.40	3.8	5.6	6.4	3/4	3/4	25-5/8	13-7/8	9-7/8	3 by 5 CONCENTRIC	54	0.82	0.82
RTG-64XLN-1	11,000- 150,000	Outdoor	2-3	85° to 140° F	0.26/0.40	3.8	5.6	6.4	3/4	3/4	23-5/8	13-7/8	8-7/8	N/A	54	0.82	0.81

*Based on simultaneous showers using 2.5 gallons per minute. Flow rates vary depending on temperature of cold water supply.

Uniform Energy Factor and Energy Factor based on Department of Energy (D.O.E.) requirements.

All models are available in Natural Gas and Propane (LP). For Propane replace the N with P when ordering. SCAQMD 1146.2 compliant.

Factory set maximum temperature is 120° F. See Use and Care Manual for setting.

Consult factory for information on sizing the application.

Add a "C" to the model number when ordering Canadian models. Outdoor models are only for seasonal use in Canada.

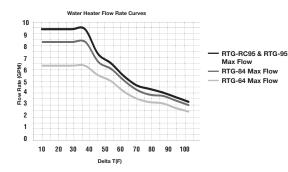
Please contact Rheem Canada Ltd. for details.

Vent Termination Kits are required for Direct Vent models. Contact your distributor for details.

Proper gas pressure must be ensured to supply tankless gas water heaters – up to 199,900 BTU/h for RTG-95 models, up to 180,000 BTU/h for RTG-84 models and up to 150,000 BTU/h for RTG-64 models. (Consult your gas supplier)

				Temperature Rise (° F)								
Model Number	35°	45°	50°	60°	67°	70°	80°	90°	100°			
RTG-RC95 Water Flow (GPM)	9.5	7.4	6.6	5.5	5.0	4.7	4.1	3.7	3.3			
RTG-95 Water Flow (GPM)	9.5	7.4	6.6	5.5	5.0	4.7	4.1	3.7	3.3			
RTG-84 Water Flow (GPM)	8.4	6.7	6.1	5.1	4.5	4.3	3.8	3.4	3.0			
RTG-64 Water Flow (GPM)	6.4	5.6	5.1	4.2	3.8	3.6	3.2	2.8	2.5			

Above estimates are for sizing purposes only.



Maximum Vent Length (intake/outlet):

Number of 90° Elbows	Maximum Length of Straight Pipe
1	39.0 ft. (12.0 m)
2	37.5 ft. (11.5 m)
3	36 ft. (11 m)
4	34.5 ft. (10.5 m)
5	33.0 ft. (10.0 m)
6	31.5 ft. (9.5 m)

(Manufacturer approved venting required)

Parts and Accessories

Venting & terminations, recess boxes, pipe covers, extra remote controls, EZ-Link™ cable, manifolds and cables, service valve kits, service parts, flush kits, recirculation pump kits and AllClear™ water treatment system. Motion detector and remote control accessories available for built-in on-demand recirculation models. For more information on Tankless parts and accessories, see the Parts and Accessories Catalog or call 866-720-2076.


- Savings based on DOE test procedures.

 Follow National Fuel Gas Code or local applicable codes.
- Oontact customer service for exact altitude rating for each model.

 Savings per News Bulletin released by the United States Department of Energy / Oak Ridge National Laboratory, November 2002 on study on water and energy savings in residential homes using Hot Water Recirculating System.

Indoor Direct Vent Outdoor

Indoor Direct Vent **Extended Cabinet**



ACCESSORIES

EXTERNAL BOTTOM FILTER RACK: RXHF-14, 17, 21, 24

EXTERNAL SIDE FILTER RACK: RXHF-H

FILTER RACK FILTER SIZES* INCHES [mm]		
MODEL	RXHF (BOTTOM)	RXHF-H (SIDE)
RWMV04A	15 ³ / ₄ x 25	15 ³ /4 x 25
(RXHF-14)	[400 x 635]	[400 x 635]
RWMV06A	15 ³ / ₄ x 25	15 ³ /4 x 25
(RXHF-17)	[400 x 635]	[400 x 635]
RWMV08A	22 ³ / ₄ x 25	15 ³ / ₄ x 25
(RXHF-21)	[578 x 635]	[400 x 635]
RWMV10A	22 ³ /4 x 25	15 ³ / ₄ x 25
(RXHF-24)	[578 x 635]	[400 x 635]

^{*}Filter racks are shipped without filters.

[] Designates Metric Conversions

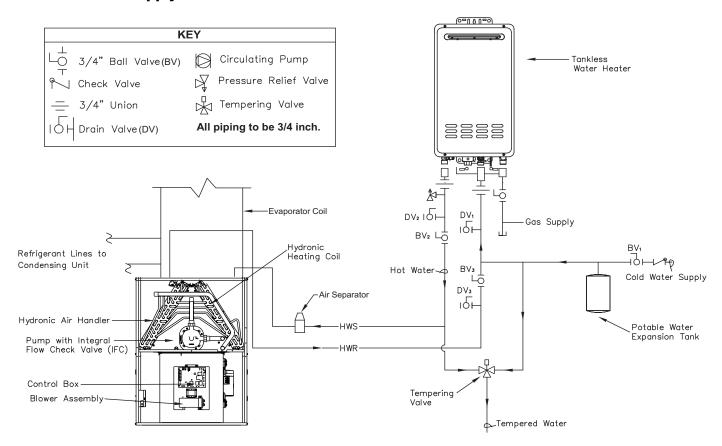
TANKLESS WATER HEATER ACCESSORIES

Visit RheemTankless.com for a current listing of Rheem Tankless accessories.

Filters shipped with hydronic air handler may be used or a suitable

^{1&}quot; [25.4 mm] filter.

Typical Piping Arrangement for Direct Space Heating and Domestic Water Supply with Tankless



GENERAL TERMS OF LIMITED WARRANTY*

Rheem will furnish a replacement for any part of this product which fails in normal use and service within the applicable period stated, in accordance with the terms of the limited warranty.

*For complete details of the Limited and Conditional Warranties, including applicable terms and conditions, contact your local contractor or the Manufacturer for a copy of the product warranty certificate.

Labor*	One (1) Year
Air Handler Heat Exchanger/Coil*	
Any Other Part*	



In keeping with its policy of continuous progress and product improvement, Rheem reserves the right to make changes without notice.

