The new degree of comfort.®

Rheem® IKONIC® Super High Efficiency **Condensing Tankless Gas Water Heater**

Easy Installation

- PVC Vent runs up to 70' (2"), 150' (3")
- Easy set up with full text digital display and no dip-switches
- Field gas convertible from natural gas to LP - conversion kit included

Ready for Retrofits

- Allows flex venting through existing B-vent
- 1/2" Gas line compatibility (subject to local code)
- · Approved for installations in Manufactured Home (Mobile Home) environments

Key Features

- Stainless steel Primary and Secondary heat exchangers provide increased efficiency and durability
- Rheem® Exclusive! Hot-start programming $^{\scriptscriptstyle{\text{TM}}}$ ensures the unit is in a ready state between back-to-back usage, avoiding any cold water bursts
- Built-in Recirculation pump for no wait continuous hot water at the tap (SR models)
- Built-in EcoNet® Wi-Fi technology for direct control from your device (optional for S models)



RTGH-S/SR Models

Indoor Models (Outdoor Conversion Kit Available: RTGH-SX) 11,000-199,900 BTU/h Natural Gas/LP Convertible







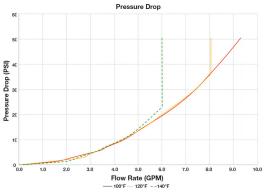




® US	•

CLEARANCES		
Top / Bottom	12"	
Front	1/2"6	
Sides	1/2"	
Back / From Vent Pipe	0"	

RECIRCULATION LENGTH (SRI MODELS)		
Pipe Diameter	Max. Recirculation Loop	
3/4"	400 ft.	
1/2"	100 ft.	



¹Based on simultaneous showers using 2 GPM flow rate pre-mixed with cold water line. Flow rates vary depending on temperature of incoming cold water and water heater set temperature. Refer to capacity table by zone for accurate sizing. ²For indoor application, this is the temperature of outdoor intake air.
⁸External check valve required for installation. ⁴Manifolds with standard RJ25 communication cables. ⁵If anti freeze is on and combustion is on, total W will be 217W (85+132). ⁶Recommended 24* clearance for service.

Specifications

Rheem Model Number		RTGH-S84i RTGH-SR84i	RTGH-S10i RTGH-SR10i	RTGH-S11i RTGH-SR11i
Coo Innut Data	MAX	157,000 BTU/h	157,000 BTU/h 180,000 BTU/h	
Gas Input Rate	MIN	11,000 BTU/h	11,000 BTU/h	11,000 BTU/h
Uniform Energy Factor (UEF)			0.96	
Hot Water Flow	MAX (35°F)	8.4	10.1	11.2
Rate Capacity – Gallons Per	45°F Rise	6.9	7.9	8.8
Minute (GPM)	67°F Rise	4.6	5.3	5.9
Number o	of Bathrooms¹	***		####
Tem	o. Range	85°F - 140°F		
Temp. Settii	ng from Factory	120°F		
Install	ation Type	Indoor (Outdoor Conversion Kit sold separately: RTGH-SX)		parately: RTGH-SX)
Fu	el Type	Compatible with Natural Gas and LP (ships NG with LP conversion kit included)		
Heat Exch	anger Material	Primary: Stainle	ss Steel - Secondary	: Stainless Steel
Minimum A	Activation Flow	0.4 GPM		
Minimum C	ontinuous Flow	0.26 GPM		
Maximi	um Altitude	10,200 ft.		
Ultra	Low NOx	Meets 14 ng/J NOx requirements – SCAQMD Rule 1146.2 compliant		
Wa	arranty	15 Year Heat Exchanger 5-Year Parts 1-Year Labor		ts 1-Year Labor

Model Number	RTGH-S	RTGH-SR	
Height	28-9/16"		
Width	17-5	/16"	
Depth	13-11	1/16"	
Weight	77.6lbs	86lbs	
Venting Diam. Allowed	2" /	′ 3"	
Max. Single Vent Run (straight pipe)	70 ft (2")/	150 ft (3")	
Venting Materials	Sched. 40 PVC, CPVC, Polypropylene		
Common Venting (max. units)	2 units ³		
Flex Venting	Allowed: 2" up to 50'		
Manifold Controls (max. units)	Up to 20 units without external control required4		
Controls	Built-in digital display with full-text menus		
Power Supply	120V 60Hz		
Max. Power Consumption	85W (Normal use), 0.7Amps 132W (Anti freeze only), 1.1Amps 3.5W (Standby), 0.03Amps ⁵	100W (Normal use), 0.83Amps 200W (Anti freeze), 1.67Amps 3.5W (Standby), 0.03Amps ⁵	
Gas Connection	3/4" NPT		
Hot Water Connection	3/4" NPT		
Cold Water Connection	3/4" NPT		
Condensate Connection	1/2" NPT		
Vent Connections Diameter	2" Band Connections (Adapter required to vent with 3" PVC from unit)		



US Ground Water Temperature Zone Map



Average Flow Rates (GPM) by Application

Low Flow Faucet	0.5
Bathroom Faucet	1
Kitchen Faucet	1.5
Shower	2
Dishwasher	2
Washing Machine	3

Flow rates may vary.

Flow Rate Capacity Table by Zone (Gallons Per Minute - GPM)

Use the U.S. Ground Water Temperature Map to locate your zone. Then use the Flow Rate Capacity Table to determine model flow rate by zone. Flow rates calculated for tankless set temperature of 120°F with a mixed shower temperature of 105°F. Ground water temperature varies seasonally.

MODEL#	Zone 1 37°F	Zone 2 42°F	Zone 3 47°F	Zone 4 52°F	Zone 5 57°F	Zone 6 62°F	Zone 7 67°F	Zone 8 72°F	Zone 9 77°F
RTGH-S(R)11i	4.7	5.1	5.4	5.9	6.3	6.8	7.4	8.2	9.2
RTGH-S(R)10i	4.3	4.6	4.9	5.3	5.6	6.1	6.7	7.4	8.3
RTGH-S(R)84i	3.7	4.0	4.2	4.6	4.9	5.3	5.8	6.4	7.2

Venting

SINGLE UNIT: MAX. EQUIVALENT VENT LENGTHS - STRAIGHT PIPE			
Number of 90 Elbows	Max Length 2" Max. length straight pipe straight pi		
0	70 ft. (21.3 m)	150 ft. (45.7 m)	
1	64 ft. (19.5 m)	145 ft. (44.2 m)	
2	58 ft. (17.7 m)	140 ft. (42.7 m)	
3	52 ft. (15.8 m)	135 ft. (41.1 m)	
4	46 ft. (14.0 m)	130 ft. (39.6 m)	
5	40 ft. (12.2 m)	125 ft. (38.1 m)	
6	34 ft. (10.4 m)	120 ft. (36.6 m)	

EQUIVALENT FT. OF ELBOWS			
2" Pipe 3" Pipe		3" Pipe	
90° Elbow	6 ft (1.83 m)	5 ft (1.52 m)	
45° Elbow 3 ft. (0.9 m) 2.5 ft. (0.75 m)			

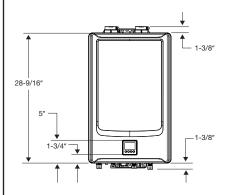
Venting Materials Allowed: Schedule 40 PVC, CPVC, Polypropylene

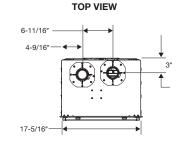
MIN. VENT LENGTH STRAIGHT PIPE		
Number of 90° Elbows	Min. Length 2" 3" pipe	
1	1.0 ft (0.3 m)	

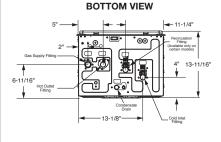
COMMON VENTING		
# of Water Heaters	3" Common Vent	
2	60 ft.	

SINGLE UNIT: MAX. FLEX VENTING								
Max Length 2" flex vent								
50 ft.								

Dimensions







Hanging bracket, bird screens, LP gas conversion kit are included with water heater.

Parts & Accessories

Condensate Neutralizer	Non-Return Valve	Flex Vent Kit	Pipe Cover	Horizontal Vent Termination	Concentric Vent Termination	AllClear® Water Treatment System	Isolation Valve Kit	Manifold Cables	Outdoor Conversion Kit	Crossover Valve
RTG20329AR (optional)	SP21088	SP21091	RTG20322	2" US: SP21069G 3" US: SP21069E	2" - SP20897 3" - SP20245	RTG20251	RTG20326	RCPN-AMP03- 0013111101-0003 (48")	RTGH-SX	RTG20285
2. d		The state of the s	4				144			

In keeping with its policy of continuous progress and product improvement, Rheem reserves the right to make changes without notice.

Rheem Water Heating • 1115 Northmeadow Parkway, Suite 100 Roswell, Georgia 30076 • www.rheem.com

Rheem Canada Ltd./Ltée • 125 Edgeware Road, Unit 1 Brampton, Ontario L6Y 0P5 • www.rheem.com

