

# **SUBMITTAL COVER SHEET**

PROJECT NAME LOCATION ARCHITECT ENGINEER					
CONTRACTOR					
SUBMITTED BY	DATE				
UNIT SUMMARY					
Quantity					
Unit Designation					
Model No.					
Total Cooling					
Sensible Cooling					
Air Ent. Evaporator					
Air Lvg. Evaporator					
Heating Input					
Heating Output					
CFM/ESP					
EER/SEER					
Electrical					
Minimum Ampacity					
MinMax. Breaker					
Net Unit Weight					
Accessory					
Catalog Form Number					
ACCESSORIES:	NOTES:				

# RF1T/RF1P AIR HANDLER Efficiencies up to 16 SEER

JOB NAME	LOCATION				
CONTRACTOR	ORDER NO				
ENGINEER	SUBMITTED FOR	☐ APPROVAL	□ RECORD		
DATE	OUTDOOR UNIT MO	OUTDOOR UNIT MODEL NO			
MODEL NO.	INDOOR COIL MOD	EL NO			

#### **UNIT DATA**

#### **COOLING PERFORMANCE**

TOTAL CAPACITY*	_ MBH [kW]
SENSIBLE CAPACITY*	_ MBH [kW]
OUTDOOR DESIGN TEMP	_ °F [°C] DB
TOTAL SUPPLY AIR	_ CFM [L/s]
TEMP. OF AIR ENTERING EVAPORATOR COIL	_ °F [°C] DB
	.°F [°C] WB
POWER INPUT REQUIREMENT	kW

#### **HEATING PERFORMANCE**

TOTAL CAPACITY* MBH [kW]
OUTDOOR DESIGN TEMP °F [°C] DB
TEMP. OF AIR ENTERING EVAPORATOR COIL °F [°C] DB
ELECTRIC HEAT CAPACITY kW
POWER INPUT REQUIREMENT kW (*uses blower motor heat)

#### **SUPPLY AIR BLOWER PERFORMANCE**

TOTAL AIR SUPPLY CFM [L/s]
TOTAL RESISTANCE EXTERNAL TO UNITIWG
BLOWER SPEEDRPM
POWER OUTPUT REQUIREMENT BHP
MOTOR RATING HP [W]
POWER INPUT REQUIREMENTkW

#### **ELECTRICAL DATA**

Hz	POWER SUPPLY
AMPS	TOTAL UNIT AMPACITY
AWG	MINIMUM WIRE SIZE
AMPS	MAXIMUM OVERCURRENT DEVICE

## **CLEARANCES**

SERVICE ACCESS FRONT 24" [609.6 mm]

### FEATURES FOR RF1T/RF1P AIR HANDLERS EFFICIENCIES UP TO 16 SEER

- The most compact unit design available, all standard heat air handler models only 36″ [915 mm].
- Rugged wall steel cabinet construction, designed for added strength and versatility.
- 1.0" foil faced insulation for excellent thermal and sound performance.
- Four leg blower motor mount.
- Traditional open wire element design for heat applications.
- Indoor coil design provides low air side pressure drop, high performance and extremely compact size.
- Coils are constructed of aluminum fins and internally grooved aluminum tubing.
- Molded polymer corrosion resistant condensate drain pan is provided for all indoor coils.
- Connection point for high voltage wiring is inside the air handler cabinet. Low voltage connection is made on the outside of the air handler cabinet.
- Concentric knockouts are provided for power connection to cabinet. Installer may pull desired hole size up to 13/8 inch inches [35 mm] for 7/8 inch [22 mm] conduit.

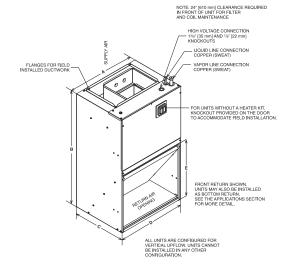


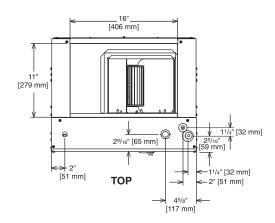


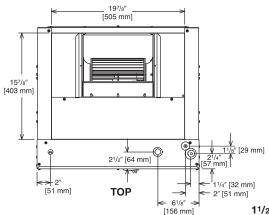


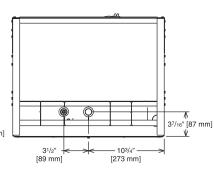


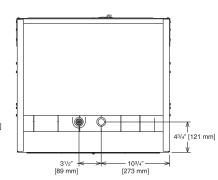
# **Unit Dimensions**











BOTTOM 11/2 & 2 TON [5.28 & 7.03 kW] MODELS

 ${}^{\rm BOTTOM}_{\rm 2^{1/2}~\&~3~TON~[8.79~\&~10.6~kW]~MODELS}$ 

	Dimensional Data								
Model		(B) Unit Height	Depth	(D) Return Air Opening Width In. [mm]	(E) Return Air Opening Height In. [mm]	Filter Size in. x in. x in. [mm x mm x mm]	Air Flow CFM (Nom.) [L/s]		Unit Weight/ Shipping Weight
		III. [IIIIII]					Low	High	(Lbs.) [kg]
RF1P18	211/2 [546.1]	36 [914.4]	17 [431.8]	20 [508]	177/16 [442.9]	20 X 20 X 1 [508 X 508 X 25.4]	600 [283]	-	80 [36] / 90 [41]
RF1P24	211/2 [546.1]	36 [914.4]	17 [431.8]	20 [508]	17 <sup>7</sup> /16 [442.9]	20 X 20 X 1 [508 X 508 X 25.4]	800 [378]	1	80 [36] / 90 [41]
RF1P30	24 [609.6]	36 [914.4]	21 [533.4]	23 [584.2]	213/8 [542.9	20 X 25 X 1 [508 X 635 X 25.4]	1000 [472]	1	95 [43] x 105 [48]
RF1P36	24 [609.6]	36 [914.4]	21 [533.4]	23 [584.2]	213/8 [542.9	20 X 25 X 1 [508 X 635 X 25.4]	1200 [566]		95 [43] x 105 [48]
RF1T24	211/2 [546.1]	36 [914.4]	17 [431.8]	20 [508]	177/16 [442.9]	20 X 20 X 1 [508 X 508 X 25.4]	600 [283]	800 [378]	95 [43] x 105 [48]
RF1T36	24 [609.6]	36 [914.4]	21 [533.4]	23 [584.2]	213/8 [542.9	20 X 25 X 1 [508 X 635 X 25.4]	1000 [472]	1200 [566]	95 [43] x 105 [48]

[ ] Designates Metric Conversions



Russell<sup>™</sup> By Rheem
5600 Old Greenwood Road, Fort Smith, AR 72908

Before proceeding with installation, refer to installation instructions packaged with each model, as well as complying with all Federal, State, Provincial, and Local codes, regulations, and practices.