




DELIVERING MOREOF WHAT YOU WANT

Now, it's easier than ever to give homeowners an advanced, continuous hot water solution with the new Rheem® IKONIC™ Super High Efficiency Condensing Tankless Water Heaters with Recirculation. They're intelligently designed for compatibility with many applications, offer uncomplicated installations and service, and are backed by unmatched support.



EASY TO INSTALL. EASY TO SERVICE. EASY TO SELL.



Faster Servicing

Disassemble with a single Phillips screwdriver for faster servicing



Maintenance Notice Setting

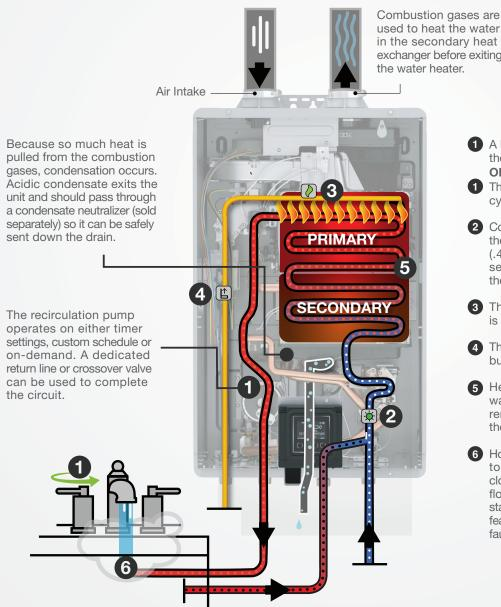
Get service reminders to maintain optimal performance—customizable alert is based on water quality and maintenance frequency (set at 500, 750 or 1,000 hours)



Reduced Callbacks

Integrated full text display means no more DIP switches to adjust and confidence that the unit is up and running before you leave

HOW A RHEEM® IKONIC™ CONDENSING TANKLESS GAS WATER HEATER WORKS



in the secondary heat exchanger before exiting the water heater.

- 1 A hot water faucet is opened, which starts the water flow. OR
- 1 The built-in recirculation pump (SR Models) cycles water through the water heater.
- 2 Cold water entering the unit passes through the flow sensor, which activates the ignitor (.4 GPM). The water then flows into the secondary heat exchanger, followed by the primary.
- 3 The ignitor in the unit sparks before gas is introduced.
- 4 The gas valve opens and sends gas to the burners to heat the water.
- 5 Heat from the flame is transferred to the water in the primary heat exchanger. Any remaining heat is transferred to water in the secondary heat exchanger.
- 6 Hot water exits the water heater and travels to the open faucet. Once the faucet is closed, the flow sensor stops detecting the flow and the water heater goes to a ready state. Our exclusive Hot Start Programming™ feature will minimize cold water bursts if the faucet is opened again within 5 minutes.

Built-in Recirculation Pump (SR models)

Helps save up to 12,000 gallons of water from being wasted down the drain annually

SMALL IN SIZE. BIG ON PERFORMANCE.

Super High Efficiency

Best-in-class 0.96 UEF1

High-Altitude Capable

Up to 10,200 feet2

Exclusive Hot Start Programming[™]

No need for a buffer tank! Eliminates cold water bursts for continuous hot water even in stop and start situations.





More Reliable Temperatures

Best-in-Class Turn Down Ratio (TDR)¹ among leading tankless brands means Rheem® IKONIC™ can achieve tighter control over temperature output even during lower demand.

Extra Durability

Dual stainless steel condensing heat exchanger with down-fire pre-mix burner is designed to last and backed by the industry's most comprehensive 15-year warranty (registration required)!

Enhanced Safety

Exclusive Overheat Film Wrap feature is designed to shut down the system in the event that the heat exchanger overheats.

Saves Money & Energy

Best-in-class energy efficiency leads to big energy cost savings—up to 36% per year in energy costs



ENERGY EFFICIENT. ENVIRONMENTALLY FRIENDLY.

Shower, do the dishes, and wash the laundry—all while reducing NOx emissions³ up to 65% for Ultra Low NOx performance.

Reduces carbon footprint with up to a 36% reduction in potential energy usage.

NOT JUST BETTER, **SMARTER.**

Built-in EcoNet® WiFi lets homeowners optimize Rheem® IKONIC™ from their smart phone. Control temperature and recirculation modes and receive important information alerts like:

- Mobile alerts for notifications / maintenance reminders⁴
- Energy and water usage reports









FITS IN MORE PLACES & TIGHT SPACES

Install Where You Need To

Rheem® IKONIC™ provides maximum install flexibility with its compact size and industry-best 1/2" side to side clearance¹

Use In More Regions


Rheem[®] IKONIC[™] is ready for more climates and landscapes with high altitude compatibility

Tank to Tankless Upgrades Made Easy

Longer vent runs, ability to use room air, ability to flex vent in existing B-vent and ability to run on a 1/2" gas line allow for a cleaner, faster and easier installation

Common Vent

Can common vent two tankless units for fewer wall penetrations making it easier to install and offering more flexible options





Select from 3 settings on the SR-Series:

- Timer Based (Performance or Energy Saver)
- Custom Schedule (operates in Performance mode during select times
- On-demand

ROOM AIR INTAKE FOR

GREATER FLEXIBILITY



Rheem® IKONIC™ can be installed either with direct vent (outside air) or non-direct vent (room air) intake. Room air intake allows maximum installation flexibility in an open area like a basement or garage, as well as in smaller spaces like a a closet with full louvered door.

Room air volume must meet the National Fuel Gas Code, ANSI Z223.1 /NFPA 54. When minimum room air volume is not available, install direct venting. Consult with the product use and care manual for venting and air intake requirements.

DESIGNED TO MAKE YOUR JOB EASIER

The quick hang sliding bracket system is designed to make single-person installations safe and simple. Just mount the hanging bracket to the wall, slide the unit on to align it and secure at top and bottom.



HELP YOUR CUSTOMERS START SAVING TODAY

Learn more at **Rheem.ca/lkonic** or ask your local distributor



Rheem[®] IKONIC[™] Specifications

Rheem Model Number		CRTGH-S84i CRTGH-SR84i	CRTGH-S10i CRTGH-SR10i	CRTGH-S11i CRTSH-SR11i
Gas Input Rate	MAX	157,000 BTU/h	180,000 BTU/h	199,900 BTU/h
	MIN	11,000 BTU/h	11,000 BTU/h	11,000 BTU/h
Uniform Energy Factor (UEF)		0.96		
Gallons Per Minute (GPM)	MAX (35°F)	8.4	10.1	11.2
	45°F Rise	6.9	7.9	8.8
	67°F Rise	4.6	5.3	5.9
Number of Bathrooms ⁵		####	₩₩₽	***
Temp. Range		85°F - 140°F		
Height		28-9/16"		
Width		17-5/16"		
Depth		13-11/16"		
Weight		86lbs		
Temp. Setting from Factory		120°F		
Installation Type		Indoor		
Fuel Type		Compatible with Natural Gas and LP (ships NG with LP conversion kit included)		
Heat Exchanger Material		Primary: Stainless Steel - Secondary: Stainless Steel		
Minimum Activation Flow		0.4 GPM		
Minimum Continuous Flow		0.26 GPM		
Maximum Altitude		10,200 ft.		
Ultra Low NOx		Yes (SCAQMD compliant)		
Warranty		15 Year Heat Exchanger - (w/ registration) 12 Year Heat Exchanger - (w/o registration) 5-Year Parts 1-Year Labor		

CONTACT US

Customer Service, Warranty and Parts: 800.621.5622 **Technical Service:** 800.HEATER3 (800.432.8373)

EcoNet® Support: 800.255.2388

Plumber Support Group: 866.339.2388



'Based on comparison of Rheem® IKONIC™ S/SR models against similar models from leading tankless competitors. 'Please refer to the Use & Care Manual for additional details and instructions. 'Based on reduction in energy usage comparison of Rheem® IKONIC™ S/SR models against standard residential atmospheric 50-gallon tank type model with like fuel type, not to exceed 75,000 BTU. 'WiFi broadband internet connection required. Download the EcoNet® App from the App Store® or Google Play® to set up your EcoNet Smart Thermostat. Receipt of notifications depend on home WiFi set up. Amazon, Alexa and all related logos are trademarks of Amazon.com, Inc. or its affiliates. 'Based on simultaneous showers using 2.5 GPM flow rate pre-mixed with cold water line. Flow rates vary depending on temperature of incoming cold water and water heater set temperature. Refer to flow rate curves for accurate sizing.