

SUBMITTAL COVER SHEET

PROJECT NAME	
LOCATION	
ARCHITECT	
ENGINEER	
CONTRACTOR	
SUBMITTED BY	DATE
	UNIT SUMMARY
Quantity	
Unit Designation	
Model No.	
Total Cooling	
Sensible Cooling	
Air Ent. Evaporator	
Air Lvg. Evaporator	
Heating Input	
Heating Output	
CFM/ESP	
EER/SEER	
Electrical	
Minimum Ampacity	
MinMax. Breaker	
Net Unit Weight	
Accessory	
Catalog Form Number	
ACCESSORIES:	NOTES:

UPFLOW/HORIZONTAL GAS FURNACE

R802T Series 80% A.F.U.E.†

Input Rates 50 to 150 kBTU [14.7 to 44 kW]

JOB NAME			MODEL NO.
CONTRACTOR			OUTDOOR UNIT MODEL NO
ENGINEER			LOCATION
SUBMITTED FOR	☐ APPROVAL	□ RECORD	ORDER NO.
DATE			

UNIT DATA

HEATING PERFORMANCE

TOTAL CAPACITY INPUT*	MBH [kW]
TOTAL CAPACITY OUTPUT*	MBH [kW]
DESIGN TEMP. RISE	°F [°C] DB
AFUE	%
CALIFORNIA SEASONAL EFFICIENCY (*uses blower motor heat)	%

SUPPLY AIR BLOWER PERFORMANCE

TOTAL AIR SUPPLY CFM [L/s]
TOTAL RESISTANCE EXTERNAL TO UNITIWG
BLOWER SPEEDRPM
POWER OUTPUT REQUIREMENT BHP
MOTOR RATING HP [W]
POWER INPUT REQUIREMENT kW

ELECTRICAL DATA

POWER SUPPLY	Hz
TOTAL UNIT AMPACITY	_ AMPS
MINIMUM WIRE SIZE	AWG
MAXIMUM OVERCURRENT DEVICE FUSES/HACR BREAKER	_ AMPS











FEATURES FOR R802T UPFLOW/HORIZONTAL

- 80% residential Gas Furnace CSA certified
- Two stages of operation to save energy and maintain optimal comfort level.
- Constant Torque Electrically Commutated Motor
- 3 way multi poise design UF / HZ
- PlusOne[™] Diagnostics 7 Segment LED all units
- PlusOne[™] Ignition System DSI for reliability and longevity
- Heat exchanger is removable for improved serviceability. Aluminized steel construction provides maximum corrosion resistance and thermal fatigue reliability.
- Solid doors provide quiet operation
- Solid bottom
- Insulated blower compartment
- Low profile 34" cabinet ideal for space constrained installations
- Blower shelf design serviceable in all furnace orientations
- Hemmed edges on cabinets and doors
- 1/4 turn door knobs for tool less access
- Integrated Control board features dip switches for easy system set up
- QR codes for quick access to product information from your smart phone or tablet

FIELD INSTALLED ACCESSORIES

External Bottom Filter Rack RXGF-CB
External Side Filter Rack RXGF-CD
Indoor Coil Casing RXBC-D14A1
Indoor Coil Casing RXBC-D17A1
Indoor Coil Casing RXBC-D21A1
Indoor Coil Casing RXBC-D21B1
Indoor Coil Casing RXBC-D24A1
Solid Bottom Kit RXGB-D14
Solid Bottom Kit RXGB-D17
Solid Bottom Kit RXGB-D21
Solid Bottom Kit RXGB-D24

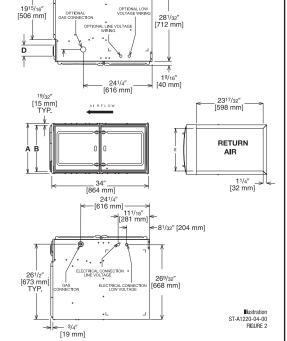
Horizontal Application

[15 mm] 23³¹/₃₂" [609mm]

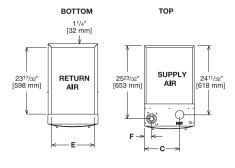
WARNING

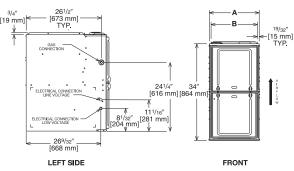
THIS FURNACE IS NOT APPROVED OR RECOMMENDED FOR INSTALLATION ON ITS BACK, WITH ACCESS DOORS FACING UPWARDS.

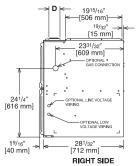
SUPPLY AIR _ 25²³/₃₂" _. [653 mm]



Upflow Application







■ustration ST-A1220-04-00 FIGURE 1

Unit Dimensions

MODEL							REDUCED CLEARANCE (IN.) [mm]						SHIP
R802T-	A	В	C	D	E	F	LEFT SIDE	RIGHT SIDE	BACK	ТОР	FRONT	VENT	WGTS. (LBS.) [kg]
050	14 [356]	1227/32 [326]	105/8 [270]	1	111/2 [292]	17/8 [48]	0	4 [102] ②	0	1 [25]	3 [76]	6 [152] ③	110 [50]
075	171/2 [445]	16 ¹¹ /32 [415]	123/8 [314]	1	15 [381]	21/2 [64]	0	3 [76] ②	0	1 [25]	3 [76]	6 [152] ③	125 [57]
100	21 [533]	1927/32 [504]	141/8 [359]	1	181/2 [470]	21/2 [64]	0	0	0	1 [25]	3 [76]	6 [152] ③	140 [64]
125	241/2 [622]	2311/32 [593]	157/8 [403]	1	22 [559]	21/2 [64]	0	0	0	1 [25]	3 [76]	6 [152] ③	150 [68]
150	241/2 [622]	2311/32 [593]	157/8 [403]	1	22 [559]	21/2 [64]	0	0	0	1 [25]	3 [76]	6 [152] ③	160 [73]

NOTES: ① May require a 3" [76 mm] to 4" [102 mm] or 3" [76 mm] to 5" [127 mm] adapter. 4" adapter included with (-)802P units.

- 2 May be 0" [0 mm] with type B vent. 3 May be 1" [25 mm] with type B vent.

Furnaces must be vented in accordance with the National Fuel Gas Code, ANSI Z223.1 and/or Can/CGA-B149 Installation Codes and in accordance with local codes.

[] Designates Metric Conversions

Before proceeding with installation, refer to installation instructions packaged with each model, as well as complying with all Federal, State, Provincial, and Local codes, regulations, and practices.

Rheem Sales Company, Inc. 5600 Old Greenwood Road, Fort Smith, AR 72908

"In keeping with its policy of continuous progress and product improvement, Rheem reserves the right to make changes without notice."

PRINTED IN U.S.A. 7-19 QG FORM NO. X33-1586