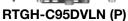


The new degree of comfort."

Rheem Commercial Condensing Tankless Water Heaters

Commercial Tankless Models



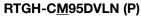




RTGH-C95XLN (P)

Commercial Tankless Models with Manifold Control







RTGH-CM95XLN (P)











Rheem Model Number	RTGH-C95DVLN / RTGH-C95DVLP / RTGH-CM95DVLP		RTGH-C95XLN / RTGH-CM95XLN	RTGH-C95XLP / RTGH-CM95XLP				
Operation / Installation	Forced Combust	tion / Indoor Only	Forced Combusti	on / Outdoor Only				
Minimum/Maximum Gas Rate (Input)		11,000 /	199,900					
Approved Gas Types	Natural Gas Liquid Propane Natural Gas Liquid F							
Dimensions (Inches)	Height: 27-1/2 / Width: 18-1/2 / Depth: 9-3/4 / Weight: 82 Lbs.							
Maximum Altitude		8,40	0 ft.					
Electrical								
- Appliance		(120 VAC	C/60 Hz)					
- Temperature Controller		12 V DC						
Ignition System	Direct Ignition							
Hot Water Capacity								
- Minimum Activation Flow Rate	0.4							
- Min Flow Rate (Gpm)	0.26							
- Maximum Flow Rate	9.5							
Temperature								
- Factory Default Range	100°-120°F							
- Optional Range	85°-185°F							
Temperature (without Remote)	120°F							
Service Connections								
- Gas Supply	3/4" (19mm) MNPT							
- Cold Water Inlet	3/4" (19mm) MNPT							
- Hot Water Outlet	3/4" (19mm) MNPT							
Controller	UMC-117							
Controller Cable	18 AWG							

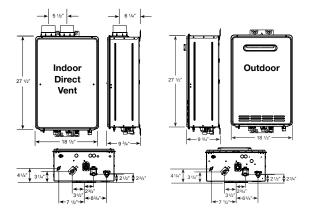
Chart continued on reverse





Rheem Commercial Condensing Tankless Water Heaters Continued

Rheem Model Number	RTGH-C95DVLN / RTGH-CM95DVLN	RTGH-C95DVLP / RTGH-CM95DVLP	RTGH-C95XLN / RTGH-CM95XLN	RTGH-C95XLP / RTGH-CM95XLP				
Safety Devices								
Clearances to Combustible and Noncombustable		*24 inches (610mm) reccomended for service						
- Top of Heater		12" (30cm)						
- Front of Heater		12" (3	30cm)					
- Sides of Heater		0.5" (1.3cm)					
- Back of Heater		()"					
- Bottom of Heater		12" (30cm)						
- From Vent Pipe	0"							
Min/Max Gas Supply Pressure	4" wc (1.0kPa) / 10.5" wc (2.6kPa)	8" wc (2.0kPa) / 13" wc (3.2kPa)	4" wc (1.0kPa) / 10.5" wc (2.6kPa)	8" wc (2.0kPa) / 13" wc (3.2kPa)				
Min/Max Water Supply Pressure	14 psi (97kPa) / 150 psi (1035kPa)							
NOx	Complies with South Coast Air Quality Management District 14 ng/J or 20 ppm NOx emission levels							
Venting								
	Centrotherm PPs (poly	ypropylene stabilized)	N/	N/A				
	PVC (Schedule 40	PVC (Schedule 40, ASTM D-1785)		N/A				
	CPVC (Schedu	CPVC (Schedule 40, ASTM)		N/A				
	ABS (Schedule 40, ASTM D-2661) N/A							
Common Venting	Centrotherm PPs (polypropylene stabilized)	N/A	N/A					
Power Venting (Room Air Intake)	Individual or Common Vent	Individual	N/A					
Warranty		5 Year Heat Exchanger / 5 Year Parts / 1 Year Labor						



Maximum Vent Length (air intake and exhaust) each:

# OF WATER HEATERS	6" COMMON VENT	8" COMMON VENT	10" COMMON VENT	
2	70' (21 m)	100' (30 m)	100' (30 m)	
3	50' (15 m)	100' (30 m)	100' (30 m)	
4	40' (12 m)	100' (30 m)	100' (30 m)	
5	N/A	100' (30 m)	100' (30 m)	
6	N/A	78' (24 m)	100' (30 m)	
7	N/A	55' (17 m)	100' (30 m)	
8	N/A	43' (13 m)	100' (30 m)	
9	N/A	N/A	100' (30 m)	
10	N/A	N/A	85' (26 m)	

Equivalent Vent Length:

	6" COMMON VENT	8" COMMON VENT	10" COMMON VENT
87 Degree Elbow	8.0' (2.4 m)	5.0' (1.5 m)	5.0' (1.5 m)
45 Degree Elbow	4.0' (1.2 m)	2.5' (0.8 m)	2.5' (0.8 m)

Tankless Multi-Unit Flow Rates

Manifold	Total System BTU	U Total System Gallons Per Minute (GPM) - Per Temperature F						ature Rise	Rise (ΔT)				
QTY	199,900 Btu per Unit	35	45	50	60	70	77	80	90	100	110	120	140
1	199,900	9.5	8.4	7.5	6.3	5.4	4.9	4.7	4.2	3.8	3.4	3.1	2.7
2	399,800	19.0	16.7	15.0	12.5	10.7	9.8	9.4	8.4	7.5	6.8	6.3	5.4
3	599,700	28.5	25.1	22.5	18.8	16.1	14.6	14.1	12.5	11.3	10.2	9.4	8.1
4	799,600	38.0	33.4	30.1	25.1	21.5	19.5	18.8	16.7	15.0	13.7	12.5	10.7
5	999,500	47.5	41.8	37.6	31.3	26.8	24.4	23.5	20.9	18.8	17.1	15.7	13.4
6	1,199,400	57.0	50.1	45.1	37.6	32.2	29.3	28.2	25.1	22.5	20.5	18.8	16.1
7	1,399,300	66.5	58.5	52.6	43.8	37.6	34.2	32.9	29.2	26.3	23.9	21.9	18.8
8	1,599,200	76.0	66.8	60.1	50.1	42.9	39.0	37.6	33.4	30.1	27.3	25.1	21.5
9	1,799,100	85.5	75.2	67.6	56.4	48.3	43.9	42.3	37.6	33.8	30.7	28.2	24.2
10	1,999,000	95.0	83.5	75.2	62.6	53.7	48.8	47.0	41.8	37.6	34.2	31.3	26.8
11	2,198,900	104.5	91.9	82.7	68.9	59.1	53.7	51.7	45.9	41.3	37.6	34.4	29.5
12	2,398,800	114.0	100.2	90.2	75.2	64.4	58.6	56.4	50.1	45.1	41.0	37.6	32.2
13	2,598,700	123.5	108.6	97.7	81.4	69.8	63.4	61.1	54.3	48.9	44.4	40.7	34.9
14	2,798,600	133.0	116.9	105.2	87.7	75.2	68.3	65.8	58.5	52.6	47.8	43.8	37.6
15	2,998,500	142.5	125.3	112.7	94.0	80.5	73.2	70.5	62.6	56.4	51.2	47.0	40.3
16	3,198,400	152.0	133.6	120.3	100.2	85.9	78.1	75.2	66.8	60.1	54.7	50.1	42.9
17	3,398,300	161.5	142.0	127.8	106.5	91.3	83.0	79.9	71.0	63.9	58.1	53.2	45.6
18	3,598,200	171.0	150.3	135.3	112.7	96.6	87.9	84.6	75.2	67.6	61.5	56.4	48.3
19	3,798,100	180.5	158.7	142.8	119.0	102.0	92.7	89.3	79.3	71.4	64.9	59.5	51.0
20	3,998,000	190.0	167.0	150.3	125.3	107.4	97.6	94.0	83.5	75.2	68.3	62.6	53.7

NOTES:

- Tee Termination has same equivalent vent length as 87 Degree Elbow.
- The system may be vented horizontally through a wall or vertically through the roof.
- Header kits have already been counted and do not need to be added.
- Systems with 9-10 heaters can be vented in-line only.

Maximum Single Unit Vent Length (intake/outlet):

NUMBER OF 90° ELBOWS	MAX. LENGTH OF 2" STRAIGHT PIPE	MAX. LENGTH OF 3" STRAIGHT PIPE	MAX. LENGTH OF 4" STRAIGHT PIPE
0 or 1	5.0 ft. (1.5 m)	38.0 ft. (11.6 m)	94.0 ft. (28.6 m)
2	3.5 ft. (1.0 m)	36.5 ft. (11.1 m)	88.0 ft. (26.8 m)
3	2.0 ft. (0.6 m)	35.0 ft. (10.6 m)	82.0 ft. (25.0 m)
4	N/A	33.5 ft. (10.2 m)	76.0 ft. (23.2 m)
5	N/A	32.0 ft. (9.8 m)	70.0 ft. (21.3 m)
6	N/A	30.5 ft. (9.3 m)	64.0 ft. (19.5 m)

(ULC-S636 pipe must be used for Canada.)

In keeping with its policy of continuous progress and product improvement, Rheem reserves the right to make changes without notice.

Rheem Water Heating • 1115 Northmeadow Parkway, Suite 100 Roswell, Georgia 30076 • www.rheem.com Rheem Canada Ltd./Ltée • 125 Edgeware Road, Unit 1 Brampton, Ontario L6Y 0P5 • www.rheem.ca

Suggested SpecificationsRTGH-C95DVLN, RTGH-C95DVLP, RTGH-C95XLN, or RTGH-C95XLP

The fully modulating, on-demand, condensing gas fired tankless water heater(s) shall be Rheem models RTGH-C95DVLN, RTGH-C95DVLN, or RTGH-C95XLP, having an input rating of 11,000 BTU/h through 199,900 BTU/h and available in NG or LP. The heater(s) shall have ¾ in. male NPT water and gas connections. The heater(s) shall have a minimum flow rate of 0.26 GPM and an activation rate of 0.40 GPM. An integrated condensate neutralizer will be included with every unit. The inlet gas supply pressures shall be 4.0 in. WC (min.) up to 10.5 in. WC (max) for NG and 8.0 in. WC (min.) up to 13 in. WC (max.) for LP. The heater(s) shall be factory supplied with a manual gas shutoff valve, a pressure relief valve, 2 water service valves and a temperature remote, RTG20006, that can be installed up to 195 ft. from the heater using 18 gauge type T (minimum) control wire. The temperature remote shall provide diagnostic information, fault history, and heater set temperature with a minimum set water temperature of 85°F and maximum set water temperature of 185°F. The heater(s) shall operate using 120 V / 60 Hz power source. The heater(s) will incorporate a factory installed power cord (indoor models only).

The indoor heater(s) shall be vented with 2", 3" or 4" diameter PVC schedule 40, CPVC schedule 40, CentroTherm PPs or ABS (U. S. only) with a length not to exceed 5 ft. (equivalent) for 2", 38 ft. (equivalent) for 3" vent or 94 ft. (equivalent) for 4" vent, terminating horizontally or vertically. The intake pipe may use material such as PVC, ABS, PP, or aluminum and cannot exceed 5 ft. (equivalent) for 2", 38 ft. (equivalent) for 3" vent or 94 ft. (equivalent) for 4" vent. For single vent applications the heater can use room make up air. RTGH-C95DVLN or RTGH-CM95DVLN can be common vented with up to 8 units in-line with an 8" diameter trunk line. The outdoor heater(s) shall be constructed with an integral exhaust vent on the front of the heater.

The water heater(s) shall use a copper, fin tube primary heat exchanger. The secondary heat exchanger shall be constructed from stainless steel 316L. The heater(s) shall be controlled by an on-board solid-state printed circuit board which uses the following factory installed components: thermistors to monitor water inlet and outlet temperatures and heat exchanger temperature; a flow sensor to measure flow rate; flame rods to monitor flame is on or off and if oxygen level is appropriate. The heater shall include inline fusing for electrical surge protection, an electronic igniter coil, aluminized stainless steel burners, Guardian OFW overheat film wrap, heat exchanger thermistor and outlet thermistor to work as high limit switch, modulating gas valve, and ambient thermistor.

The heaters can manifold controls to EZ-Link up to 2 heaters to provide additional capacity. The EZ-Link controls shall be built onto the on-board solid-state printed circuit board and does not require external controls. The heaters can use a MIC-6 controller, RTG20213A, to manifold 2-6 heaters or a MIC-185 controller, RTG20126A & RTG20126B, to manifold 2-20 heaters. The EZ-Link, MIC-6, or MIC-185 controls shall modulate the system for the most efficient performance and rotate the initial heater for balanced duty/cycle operation. The heater(s) shall be CSA approved for sale in the United States and Canada, with a Thermal Efficiency of 96% for Indoor and 95% for Outdoor units, meets the energy efficiency requirements of the U.S. Department of Energy and ASHRAE 90.1-2007, and complies with Ultra-Low NOx emissions of 14 ng/J or 20 ppm.

Suggested Specifications RTGH-CM95DVLN, RTGH-CM95DVLP, RTGH-CM95XLN, or RTGH-CM95XLP

The fully modulating, on-demand, condensing gas fired tankless water heater(s) shall be Rheem models RTGH-CM95DVLN, RTGH-CM95DVLP, RTGH-CM95XLN, or RTGH-CM95XLP

Same as non-manifold ready (see above) until 4th paragraph

The manifold ready heaters can manifold controls to EZ-link up to 20 heaters to provide additional capacity. Each manifold ready heater shall include a factory installed control module and the control cable shall be included with the units. The heaters controls shall modulate the system for the most efficient performance and rotate the initial heater for balanced duty/cycle operation. The heater(s) shall be CSA approved for sale in the United States and Canada, with a minimum Thermal Efficiency of 96% for Indoor and 95% for Outdoor units, meets the energy efficiency requirements of the U. S. Department of Energy and ASHRAE 90.1-2007, and complies with Ultra-Low NOx emissions of 14 ng/J or 20 ppm.

Rheem Water Heating • 1115 Northmeadow Parkway, Suite 100 Roswell, Georgia 30076 • www.rheem.com

