

## Sharing the Warmth™

### **EcoSmart™ ECO Tankless Electric Water Heaters**Provide Endless Hot Water in a Durable, Space-Saving Design

ECO 18, ECO 24, ECO 27, ECO 36 tankless electric water heaters are ideal for new construction builds and all applications in the home including point-of-use installation. The durable, compact design allows installation in tight spaces. In warmer climates, these models provide enough hot water to run multiple fixtures simultaneously. All ECO models include a lifetime limited warranty. To select a unit that meets electrical and hot water gallons per minute (GPM) requirements, please use the sizing guide.

#### **PERFORMANCE FEATURES**

**WARRANTY** 

- Saves Space up to 93% smaller than a standard electric water heater
- Saves Energy zero standby heat loss when installed near the point-of-use
- More Hot Water up to 4 times the hot water delivery of a standard electric tank (per hour)
- **High Efficiency** UEF up to .94 and advanced self-modulating technology only consumes the power needed to satisfy hot water demand
- Copper immersion heating elements fit into a multi-chamber design to improve the thermal performance providing better temperature control and faster recovery of hot water
- Copper heat exchanger transfers heat fast and resists corrosion
- Durable powder-coated shell with a galvanized steel backplate

• Limited Lifetime Warranty – product registration required

See Use and Care Manual for complete information.

- Brass NPT fittings located on the bottom for the inlet and outlet water connections provide strength and durability
- Designed to be mounted in an upright position with the inlet and outlet water connections at the bottom of the unit for ease of installation
- Venting is not required to operate, simplifying the installation process compared to a gas tankless water heater
- Digital thermostatic temperature controls in 1-degree increments ranging from  $80^{\circ}F$   $140^{\circ}F$  ( $26^{\circ}C$   $60^{\circ}C$ )

## NAB

These products meet a stringent set of our company's internally defined sustainability standards

# WHOLE HOME

ECO 18 ECO 24



ECO 27 ECO 36

#### TANKLESS ELECTRIC SPECIFICATIONS & MINIMUM REQUIREMENTS

Model #	ECO 18	ECO 24	ECO 27	ECO 36				
Power (kW)	18	24	27	36				
Voltage	240	240	240	240				
Total Unit Amperage (AMPS)	75	100	113	150				
Required Number of Dedicated Circuit Breakers	2 x 40 A DP*	3 x 40 A DP*	3 x 40 A DP*	4 x 40 A DP*				
Household Electrical Service Panel Recommendations	150 AMPS	200 AMPS	200 AMPS	300 AMPS				
Phase	1	1	1	1				
Uniform Energy Factor (UEF)	0.94	0.93	0.93	0.94				
Required Wire (75°C Insulation)	2 x 8 AWG**	3 x 8 AWG**	3 x 8 AWG**	4 x 8 AWG**				
Water Connections	¾" NPT	3/4" NPT	3/4" NPT	3/4" NPT				
Multi-Chamber Design	2 chambers	3 chambers	3 chambers	4 chambers				
Dimensions	17" H x 14" W x 3.635" D	17" H x 17" W x 3.625" D	17" H x 17" W x 3.625" D	17" H x 21" W x 3.625" D				
Weight	11.7 lbs.	14.25 lbs.	14.7 lbs.	18.35 lbs.				
Heat Exchanger	Copper	Copper	Copper	Copper				
Operating Pressure	Minimum: 25 PSI   Maximum: 150 PSI							
Flow Activation Rate (GPM)	0.3 GPM							


**NOTE:** When converting from an electric tank to an electric tankless water heater, household electric service panel upgrades are often required. Please see the electric service panel recommendations above. \*DP - Double Pole \*\*AWG - American Wire Gauge







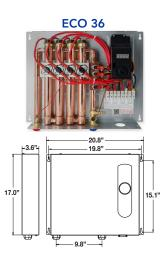


Tested and certified by the Water Quality Association against NSF/ANSI 372 for lead free compliance.









#### SIZING A TANKLESS ELECTRIC WATER HEATER

IMPORTANT - Verify that your home meets the electrical requirements. See specifications and minimum requirements. (front side)

1 Estimate your total household gallons per minute (GPM) needs by adding up the average flow rates by fixture (showers, faucets, dishwasher, washing machine) that run at the same time.

Ex. 1 shower and 1 kitchen faucet running at the same time adds up to 3.5 GPM (2 + 1.5 = 3.5 GPM)

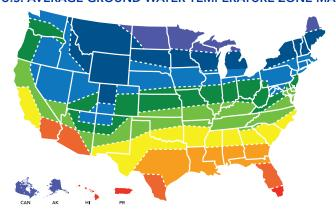
#### **AVERAGE FLOW RATES (GPM) BY FIXTURE**

Low Flow Faucet	0.5
Bathroom Faucet	1
Kitchen Faucet	1.5
Shower	2
Dishwasher	2
Washing Machine	3

Flow rates may vary.

2 Locate your zone on the map.

#### U.S. AVERAGE GROUND WATER TEMPERATURE ZONE MAP



3 Select the model that can supply you with the estimated total household gallons per minute (Step 1) with the ground water temperature in your zone.

#### FLOW RATE CAPACITY TABLE BY ZONE (GALLONS PER MINUTE - GPM)

Model #	Zone 1 37°F/ 3°C	Zone 2 42°F/ 5°C	Zone 3 47°F/ 8°C	Zone 4 52°F/ 11°C	Zone 5 57°F/ 14°C		Zone 7 67°F/ 20°C	Zone 8 72°F/ 22°C	Zone 9 77°F/ 28°C
ECO 18	1.8	2.0	2.1	2.3	2.6	2.9	3.2	3.7	4.4
ECO 24	2.4	2.6	2.8	3.1	3.4	3.8	4.3	5.0	5.9
ECO 27	2.7	2.9	3.2	3.5	3.8	4.3	4.9	5.6	6.6
ECO 36	3.6	3.9	4.2	4.6	5.1	5.7	6.5	7.5	8.8

Flow rates are calculated to a set point of  $105^{\circ}$ F. Ground water temperature varies seasonally.



Sharing the Warmth